

Is Now Part of



ON Semiconductor®

To learn more about ON Semiconductor, please visit our website at <u>www.onsemi.com</u>

ON Semiconductor and the ON Semiconductor logo are trademarks of Semiconductor Components Industries, LLC dba ON Semiconductor or its subsidiaries in the United States and/or other countries. ON Semiconductor owns the rights to a number of patents, trademarks, copyrights, trade secrets, and other intellectual property. A listing of ON Semiconductor's product/patent coverage may be accessed at www.onsemi.com/site/pdf/Patent-Marking.pdf. ON Semiconductor reserves the right to make changes without further notice to any products herein. ON Semiconductor makes no warranty, representation or guarantee regarding the suitability of its products for any particular purpose, nor does ON Semiconductor assume any liability arising out of the application or use of any product or circuit, and specifically disclaims any and all liability, including without limitation special, consequential or incidental damages. Buyer is responsible for its products and applications using ON Semiconductor dates sheds, regardless of any support or applications information provided by ON Semiconductor. "Typical" parameters which may be provided in ON Semiconductor dates sheds and/or specifications can and do vary in different applications and actual performance may vary over time. All operating parameters, including "Typicals" must be validated for each customer application by customer's technical experts. ON Semiconductor does not convey any license under its patent rights of others. ON Semiconductor products are not designed, intended, or authorized for use on similar classification in a foreign jurisdiction or any devices intended for implantation in the human body. Should Buyer purchase or use ON Semiconductor and its officers, employees, subsidiaries, affliates, and distributors harmless against all claims, costs, damages, and expenses, and reasonable attorney fees arising out or i, directly or indirectly, any lay bed ON Semiconductor and its officers, employees, ween if such claim alleges that ON Semiconductor was negligent regarding the d



April 2011

HMHAA280 AC Input, Half Pitch Mini-Flat Package 4-Pin Optocoupler

Features

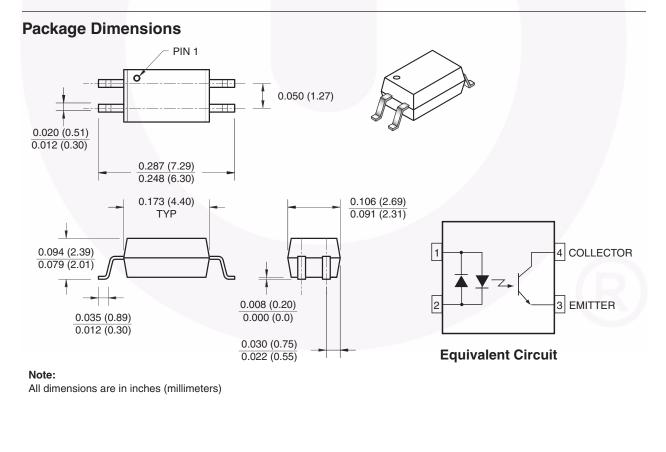
- Compact 4-pin package (2.4mm maximum standoff height)
- Half pitch leads for optimum board space savings
- Current Transfer Ratio: 50–600%
- Available in tape and reel quantities of 2500
- CSA (File #1201524), UL (File #E90700) and VDE (File #136480) certified

Applications

- AC line monitor
- Unknown polarity DC sensor
- Telephone line receiver

Description

The HMHAA280 series consists of two gallium arsenide infrared emitting diodes, connected in inverse parallel, driving a single silicon phototransistor in a compact 4-pin mini-flat package. The lead pitch is 1.27mm.

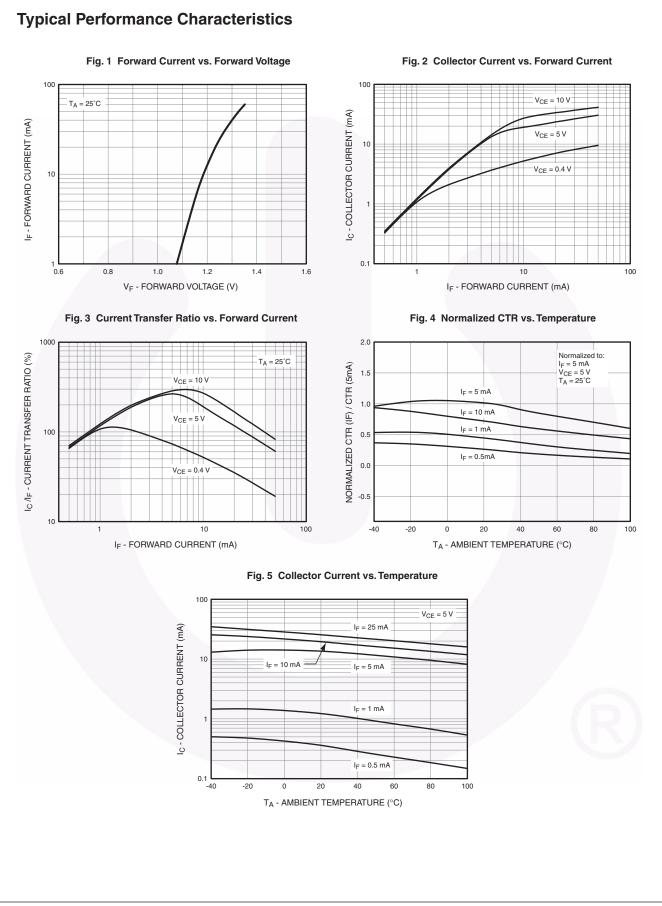


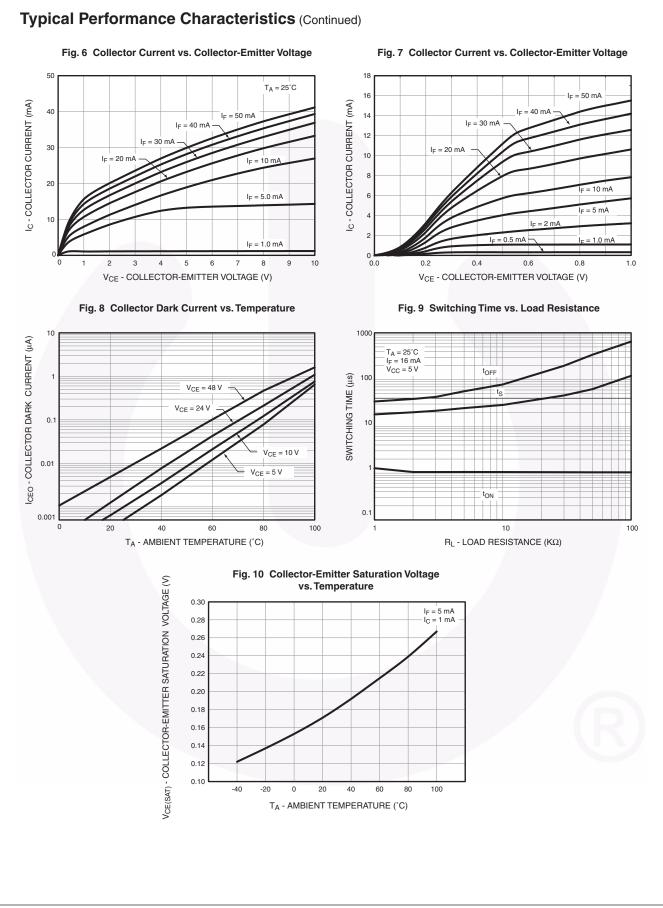
Absolute Maximum Ratings ($T_A = 25^{\circ}C$ unless otherwise specified) Stresses exceeding the absolute maximum ratings may damage the device. The device may not function or be operable above the recommended operating conditions and stressing the parts to these levels is not recommended. In addition, extended exposure to stresses above the recommended operating conditions may affect device reliability. The absolute maximum ratings are stress ratings only.

Symbol	Parameter	Value	Units
TOTAL PACKAG	GE		
T _{STG}	Storage Temperature	-55 to +125	°C
T _{OPR}	Operating Temperature	-55 to +100	°C
EMITTER			
I _{F (avg)}	Continuous Forward Current	50	mA
I _{F (pk)}	Peak Forward Current (1µs pulse, 300pps.)	1	А
V _R	Reverse Input Voltage	6	V
PD	Power Dissipation	60	mW
	Derate linearly (above 25°C)	0.6	mW/°C
DETECTOR			
	Continuous Collector Current	50	mA
P _D	Power Dissipation	150	mW
	Derate linearly (above 25°C)	1.5	mW/°C
V _{CEO}	Collector-Emitter Voltage	80	V
V _{ECO}	Emitter-Collector Voltage	7	V

Symbol	Parameter	Test Conditions	Min.	Тур.*	Max.	Unit	
INDIVIDUAL	COMPONENT CHARACTER	RISTICS					
Emitter							
V _F	Forward Voltage	$I_F = \pm 5 mA$			1.4	V	
I _R	Reverse Current	$V_{R} = 5V$			5	μA	
Detector	ł				1	1	
BV _{CEO}	Breakdown Voltage Collector to Emitter	$I_{\rm C} = 0.5 {\rm mA}, I_{\rm F} = 0$	80			V	
BV _{ECO}	Emitter to Collector	$I_{E} = 100 \mu A, I_{F} = 0$	7				
I _{CEO}	Collector Dark Current	$V_{CE} = 80V, I_F = 0$			100	nA	
C _{CE}	Capacitance	$V_{CE} = 0V, f = 1MHz$		10		pF	
TRANSFER	CHARACTERISTICS						
CTR	DC Current Transfer Ratio	$I_F = \pm 5$ mA, $V_{CE} = 5$ V	50		600	%	
	CTR Symmetry	$I_F = \pm 5 \text{mA}, V_{CE} = 5 \text{V}$	0.33		3.0		
V _{CE (SAT)}	Saturation Voltage	$I_{F} = \pm 8mA, I_{C} = 2.4mA$			0.4	V	
t _r	Rise Time (Non-Saturated)	I_{C} = 2mA, V_{CE} = 5V, R_{L} = 100 Ω		3		μs	
t _f	Fall Time (Non-Saturated)	$I_{C} = 2mA, V_{CE} = 5V, R_{L} = 100\Omega$		3			
ISOLATION	CHARACTERISTICS						
V _{ISO}	Steady State Isolation Voltage	1 Minute	3750			VRMS	

*All typicals at $T_A = 25^{\circ}C$





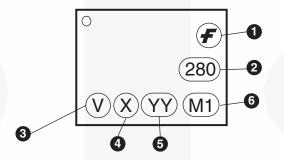
5

HMHAA280 — AC Input, Half Pitch Mini-Flat Package 4-Pin Optocoupler

Ordering Information

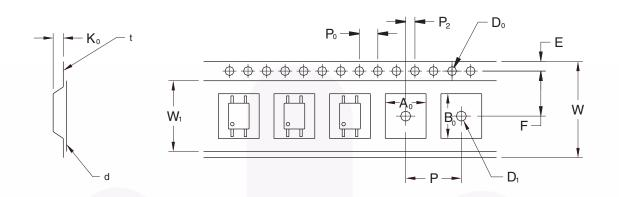
Option	Description
V	VDE Approved
R2	Tape and Reel (2500 units)
R2V	Tape and Reel (2500 units) and VDE Approved

Marking Information



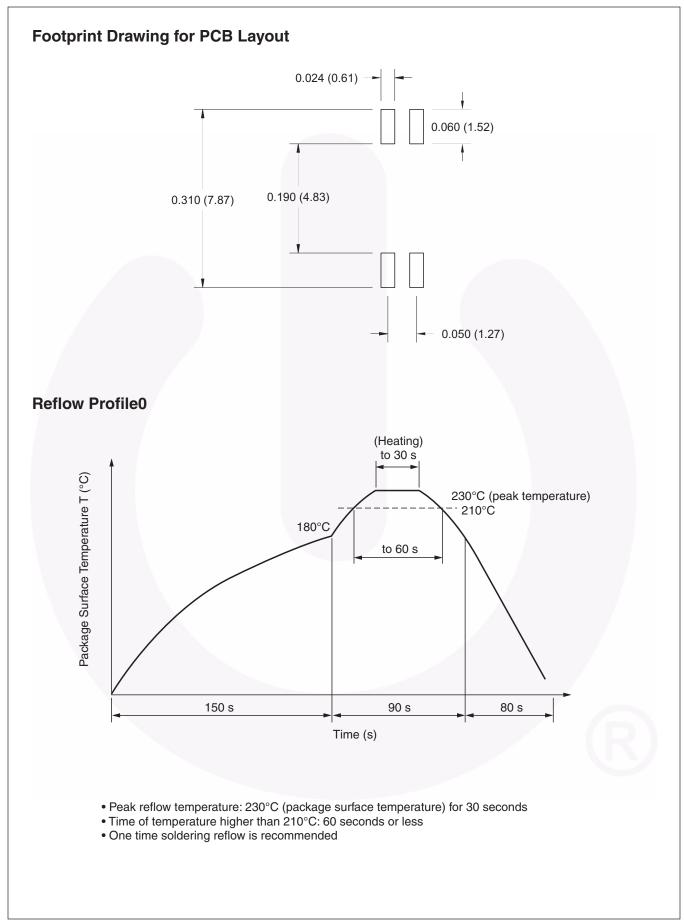
Definiti	ons
1	Fairchild logo
2	Device number
3	VDE mark (Note: Only appears on parts ordered with VDE option – See order entry table)
4	One digit year code
5	Two digit work week ranging from '01' to '53'
6	Assembly package code

Tape and Reel Dimensions

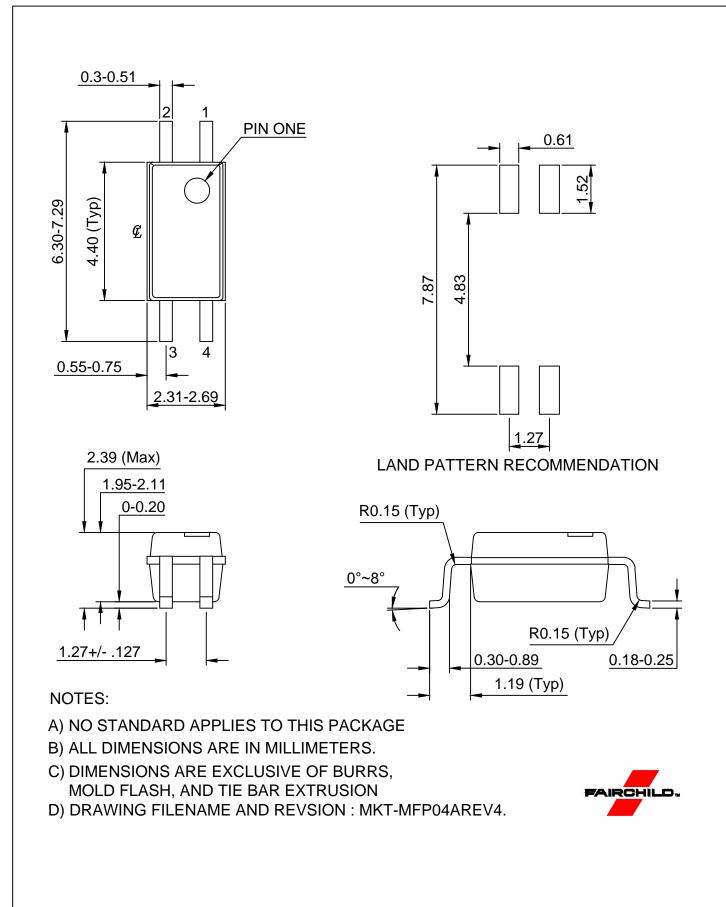


		1.27 Pitch	
Description	Symbol	Dimensions (mm)	
Tape Width	W	12.00 +0.30/-0.10	
Tape Thickness	t	0.30 ±0.05	
Sprocket Hole Pitch	P ₀	4.00 ±0.10	
Sprocket Hole Diameter	Do	1.50 +0.10/-0.0	
Sprocket Hole Location	E	1.75 ±0.10	
Pocket Location	F	5.50 ±0.10	
	P ₂	2.00 ±0.10	
Pocket Pitch	Р	8.00 ±0.10	
Pocket Dimension	A ₀	2.80 ±0.10	
	B ₀	7.30 ±0.10	
	Ko	2.30 ±0.10	
Pocket Hole Diameter	D ₁	1.50 Min.	
Cover Tape Width	W ₁	9.20	
Cover Tape Thickness	d	0.065 ±0.010	
Max. Component Rotation or Tilt		10° Max.	
Devices Per Reel		2500	
Reel Diameter		330mm (13")	

7



HMHAA280 — AC Input, Half Pitch Mini-Flat Package 4-Pin Optocoupler



ON Semiconductor and are trademarks of Semiconductor Components Industries, LLC dba ON Semiconductor or its subsidiaries in the United States and/or other countries. ON Semiconductor owns the rights to a number of patents, trademarks, copyrights, trade secrets, and other intellectual property. A listing of ON Semiconductor's product/patent coverage may be accessed at <u>www.onsemi.com/site/pdf/Patent-Marking.pdf</u>. ON Semiconductor reserves the right to make changes without further notice to any products herein. ON Semiconductor makes no warranty, representation or guarantee regarding the suitability of its products for any particular purpose, nor does ON Semiconductor assume any liability arising out of the application or use of any product or circuit, and specifically disclaims any and all liability, including without limitation special, consequential or incidental damages. Buyer is responsible for its products and applications using ON Semiconductor products, including compliance with all laws, regulations and safety requirements or standards, regardless of any support or applications information provided by ON Semiconductor. "Typical" parameters which may be provided in ON Semiconductor data sheets and/or specifications can and do vary in different applications and actual performance may vary over time. All operating parameters, including "Typicals" must be validated for each customer application by customer's technical experts. ON Semiconductor does not convey any license under its patent rights of others. ON Semiconductor products are not designed, intended, or authorized for use as a critical component in life support systems or any FDA Class 3 medical devices or medical devices with a same or similar classification in a foreign jurisdiction or any devices intended for implantation in the human body. Should Buyer purchase or use ON Semiconductor has against all claims, costs, damages, and expenses, and reasonable attorney fees arising out of, directly or indirectly, any claim of personal injury or death ass

PUBLICATION ORDERING INFORMATION

LITERATURE FULFILLMENT:

Literature Distribution Center for ON Semiconductor 19521 E. 32nd Pkwy, Aurora, Colorado 80011 USA Phone: 303-675-2175 or 800-344-3860 Toll Free USA/Canada Fax: 303-675-2176 or 800-344-3867 Toll Free USA/Canada Email: orderlit@onsemi.com N. American Technical Support: 800–282–9855 Toll Free USA/Canada Europe, Middle East and Africa Technical Support: Phone: 421 33 790 2910

Japan Customer Focus Center Phone: 81-3-5817-1050 ON Semiconductor Website: www.onsemi.com

Order Literature: http://www.onsemi.com/orderlit

For additional information, please contact your local Sales Representative

© Semiconductor Components Industries, LLC